### Do psychedelic substances have long-term effects on cognitive functions? A naturalistic and ecologically valid online study Maastricht University **Research** plan Abo Akadem Pl: Jussi Jylkkä (Docent in cognitive psychology, PhD)

Collaborators: Dr. Natasha Mason (University of Maastricht), Prof. Kim Kuypers (Uni. Maastricht), Prof. Jan Ramaekers (Uni. Maastricht), Prof. MD Hasse Karlsson (Turku University Hospital), Prof. Matti Laine (Åbo Akademi), Doc. Juha Salmitaival (Aalto University)

# Background

## **Psychedelics and cognition**

- Executive functions (EF) are crucial in goal-directed behavior such as planning, academic performance, and self-control
- EF are top-down control processes (Miller & Cohen, 2001) -
- Psychedelics acutely harm EF (e.g., Pokorny et al., 2020)

## Do psychedelics have long-term effects on cognition?

- Psychedelics have long-term effects on, e.g., creativity and divergent thinking (Mason et al., 2019)
- They act on 5HT<sub>2A</sub>-receptors and PCC which are central for EF (Barrett et al., 2020; Leech & Sharp, 2014)

#### Regular ayahuasca use has been associated with better EF (Bouso et al., 2012)

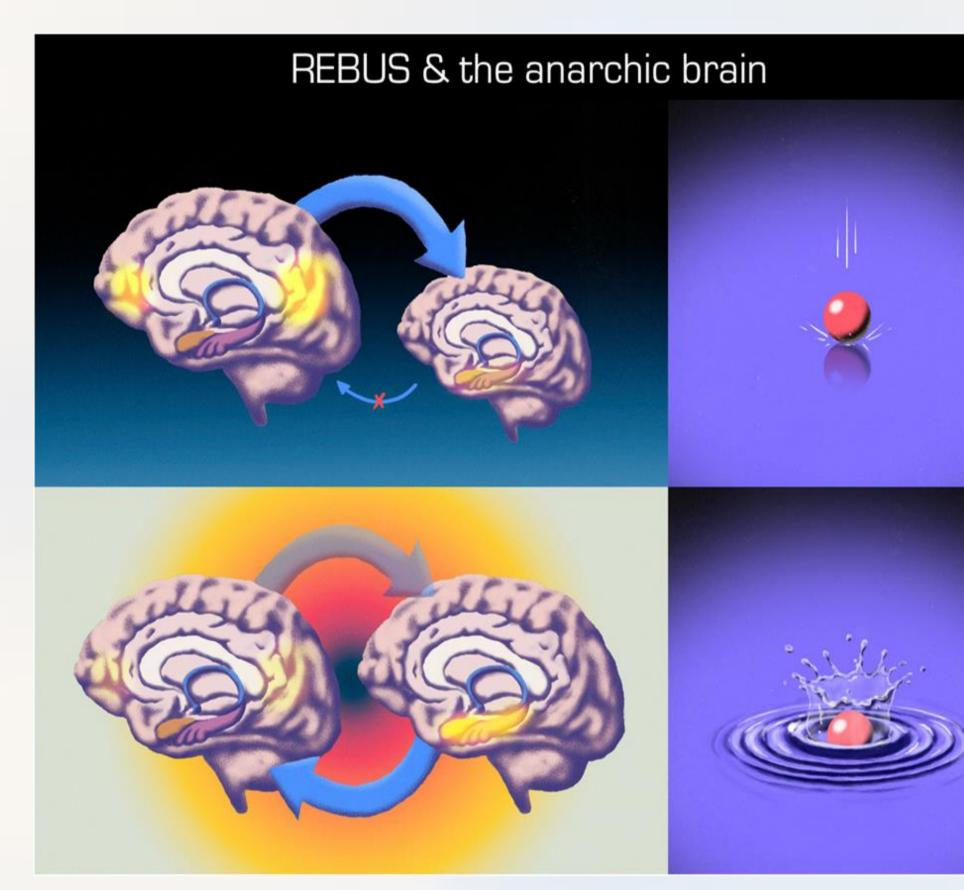


Figure 1. Theoretical premise: the REBUS model of psychedelics (Carhart-Harris & Friston, 2019). Psychedelics relax highlevel priors and increase bottom-up processing. Such effects could be reflected in EF performance, where top-down control is essential.

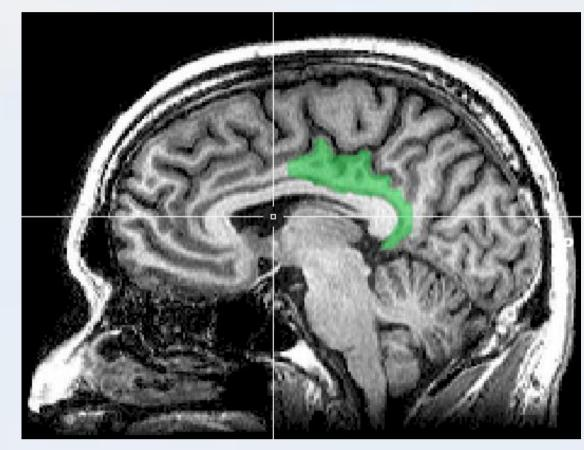


Figure 2. Bouso et al. (2015) found differences in cortical thickness in posterior cingulate cortex (PCC) between regular ayahuasca users and matched controls. PCC is central in EF.




Figure 3. Psychedelics produce their effects by increasing functional brain connectivity. Connectivity on placebo on the left, psilocybin on the right (Petri et al., 2014)

#### Implementation

1. Analysis of an existing dataset: Associations between psychedelics use and EF

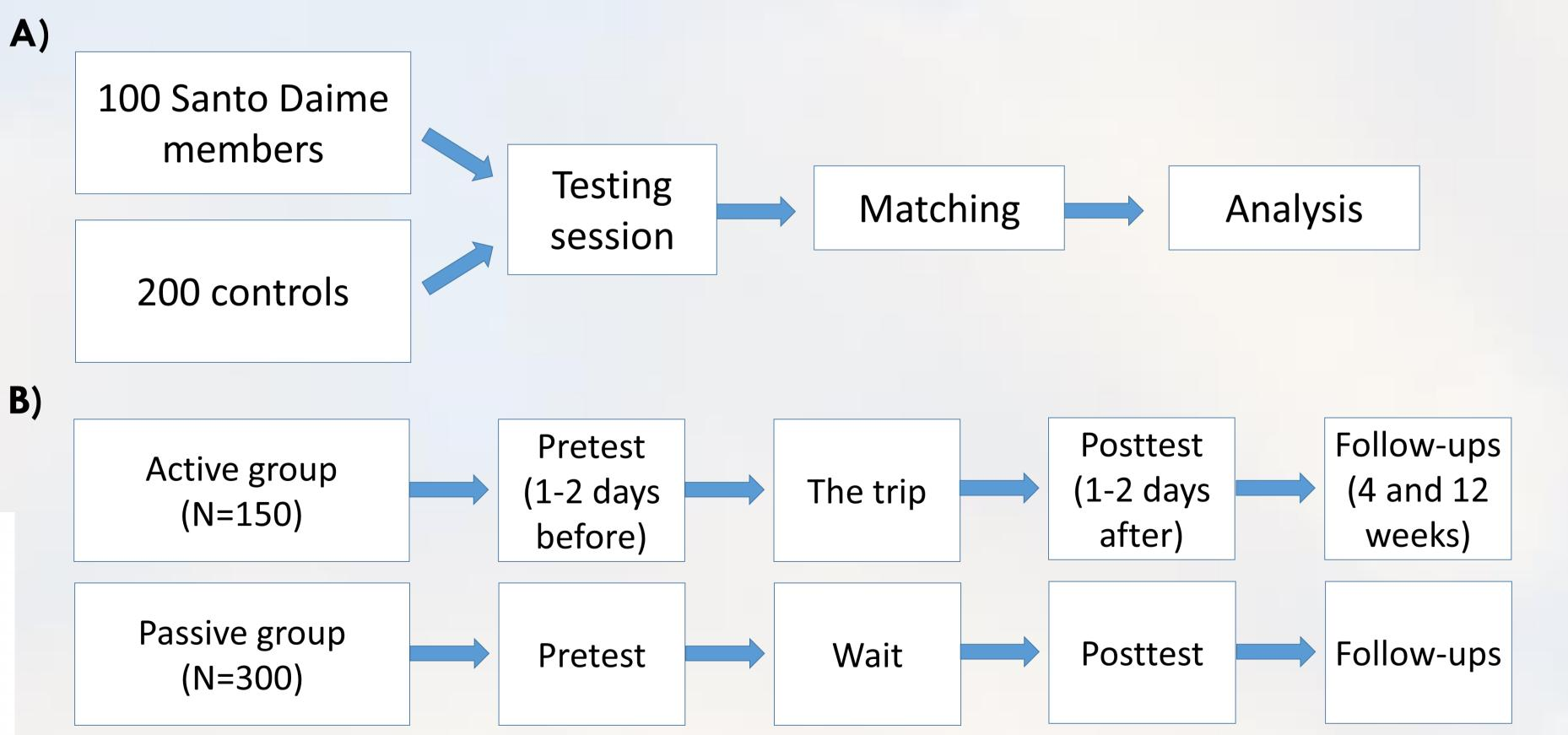


2. Two new experiments: Cross-sectional and longitudinal

#### **Background variables**

- E.g., age, SES, gender, previous drug use, openness to experience, conscientiousness, conservatism, meditation experience **Mediating variables**
- Depth of the experience (ASCs or MEQ30) **Dependent variabels** 
  - <u>Classical cognitive tests</u>: Simon (inhibition), Antisaccade (attention), N-back (working memory), Colour-Shape (flexibility), Posner cueing (exogenous vs. endogenous attention)
  - An ecologically valid 3D game EPELI that runs on the browser, enabling rich, realtime data
  - Psychological well-being, etc.

Figure 4. Floorplan of the EPELI apartment (left), where the participant conducts tasks, given by "Vincent" (right). EPELI yields rich real-time behavioral data that can be used to track, e.g., triggering of attention to salient cues (bottom-up processing). EPELI has been validated on children (Seesjärvi et al., 2021) and an adult version is currently being validated in a large-scale experiment, funded by Academy of Finland.



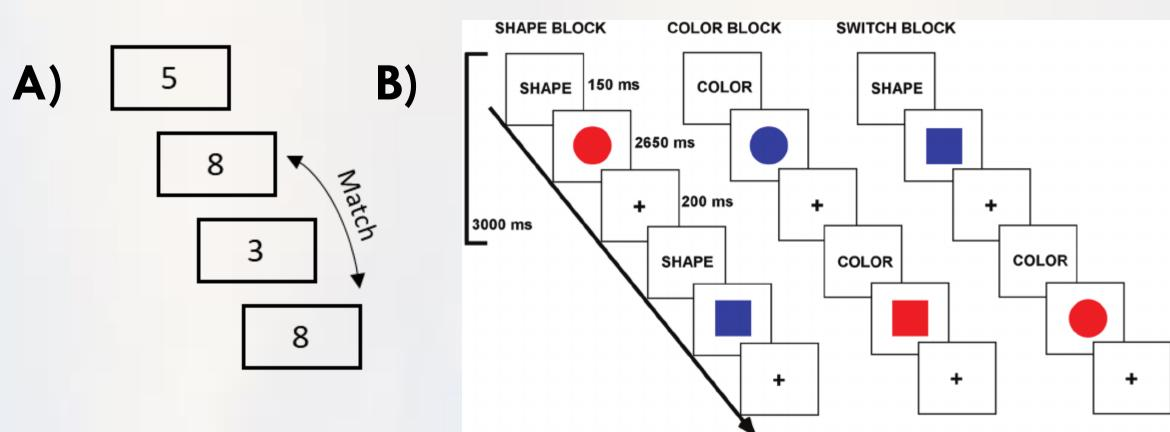


Figure 5. Examples of classical cognitive tests. In n-back (A), the subject must decide if the stimulus is the same as n trials ago. In the color-shape task (B) the subject must categorize either the color or shape of the stimulus, depending on cue.

Figure 6. A) Cross-sectional setup on Santo Daime ayahuasca users vs. matched controls, tested online. B) Longitudinal setup through psychedelicsurvey.com. Persons planning to undergo a psychedelic trip register on the platform and specify the date of their trip. The system sends them links to the tests at the appropriate days. Passive control participants perform the tests on similar intervals.

Leech, R., & Sharp, D. J. (2014). The role of the posterior cingulate cortex in cognition and disease. Brain. Oxford University Press.

Barrett, F. S., Krimmel, S. R., Griffiths, R., Seminowicz, D. A., & Mathur, B. N. (2020). Psilocybin acutely alters the functional connectivity of the claustrum with brain networks that support perception, memory, and attention. *NeuroImage*, 218, 116980 Bouso, J. C., González, D., Fondevila, S., Cutchet, M., Fernández, X., Ribeiro Barbosa, P. C., ... Riba, J. (2012). Personality, psychopathology, life attitudes and neuropsychological performance among ritual users of ayahuasca: A longitudinal study. PLoS ONE, 7(8). Bouso, J. C., Palhano-Fontes, F., Rodríguez-Fornells, A., Ribeiro, S., Sanches, R., Crippa, J. A. S., ... Riba, J. (2015). Long-term use of psychedelic drugs is associated with differences in brain structure and personality in humans. European Neuropsychopharmacology, 25(4), 483–492.

Carhart-Harris, R. L., & Friston, K. J. (2019). REBUS and the anarchic brain: Toward a unified model of the brain action of psychedelics. Pharmacological Reviews, 71(3), 316-344.

Mason, N. L., Mischler, E., Uthaug, M. V., & Kuypers, K. P. C. (2019). Sub-Acute Effects of Psilocybin on Empathy, Creative Thinking, and Subjective Well-Being. Journal of Psychoactive Drugs, 51(2), 123-134.

Miller, E. K., & Cohen, J. D. (2001). An integrative theory of prefrontal cortex function. Annual Review of Neuroscience. Annu Rev Neurosci.

Petri, G., Expert, P., Turkheimer, F., Carhart-Harris, R., Nutt, D., Hellyer, P. J., & Vaccarino, F. (2014). Homological scaffolds of brain functional networks. Journal of the Royal Society Interface, 11(101).

Pokorny, T., Duerler, P., Seifritz, E., Vollenweider, F. X., & Preller, K. H. (2020). LSD acutely impairs working memory, executive functions, and cognitive flexibility, but not risk-based decision-making. *Psychological Medicine*, 50(13), 2255–2264. Seesjärvi, E., Puhakka, J., Aronen, E. T., Lipsanen, J., Mannerkoski, M., Hering, A., ... Salmitaival, J. (2021, June 10). Quantifying ADHD symptoms in open-ended everyday life contexts with a new virtual reality task.